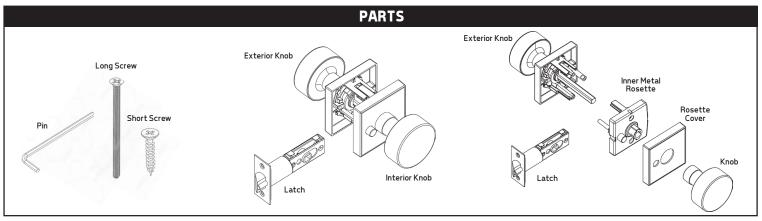
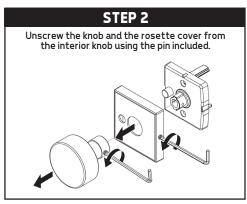


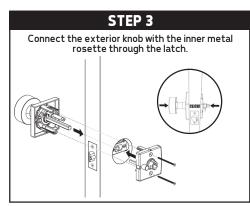
INSTALLATION INSTRUCTIONS

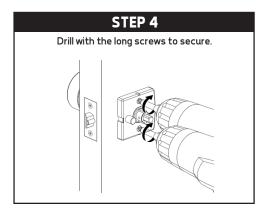
FOR COVERED SCREW PASSAGE AND PRIVACY KNOBS

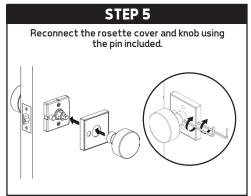


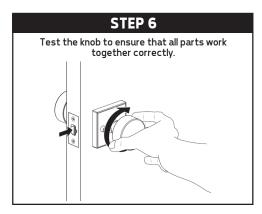
Install the latch onto the door and ensure that the hole is centered. Use the shorter screws. If hole is not centered Adjust latch size by moving the size setting.











HANDLE LOCK INSTALLATION TEMPLATE

